Ways and Means Committee Oversight Hearing

FEBRUARY 15, 2022








Overview

- 1. Treasury Final Rule Overview
- 2. Proposal Status and Funding Commitments
- 3. Quarterly Treasury Report Summary
- 4. Dashboard Overview

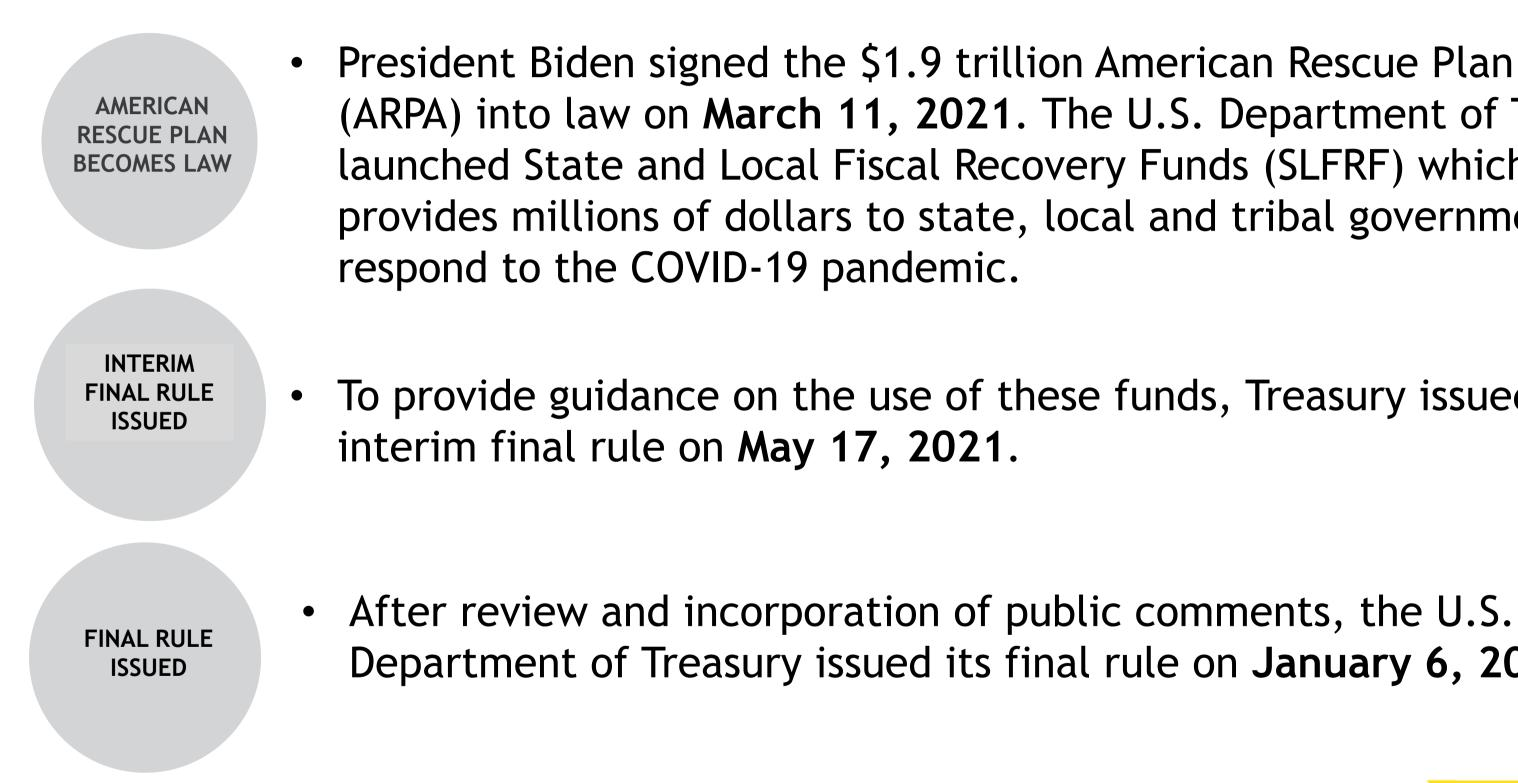


Treasury Final Rule Overview





Treasury Issues Final Rule



• President Biden signed the \$1.9 trillion American Rescue Plan Act (ARPA) into law on March 11, 2021. The U.S. Department of Treasury launched State and Local Fiscal Recovery Funds (SLFRF) which provides millions of dollars to state, local and tribal governments to

To provide guidance on the use of these funds, Treasury issued its

Department of Treasury issued its final rule on January 6, 2022.




Key Changes from Interim Final Rule to Final Rule

 Greater options to maximize claims and Optional \$10 million revenue loss May calculate revenue loss on calculate revenue loss on calculate New provision to remove impacts
Clearer definitions of who is an eligible moderate-income definition) and eligibl • Allows Categorical eligibility for s • Broader uses and more flexibility
Expanded list of sectors and occupation
Broadened eligibility of projects (incluc lead remediation, and certain rehabilita
 Broadened eligibility - now includes of New low-income subsidy requirement
 Reorganization of guidance with clea Framework for evaluating eligible use Eligibility criteria for capital projects

- d reduce reporting burdens
- s allowance
- lendar or fiscal year
- s of tax changes implemented after 1/6/2022
- e beneficiary of assistance (including low- and ole forms of assistance
- some federal program
- some federal programs
- in providing public sector employment support
- ns eligible for premium pay
- ding stormwater infrastructure, residential wells, tations of dams and reservoirs)
- cybersecurity investments nt for projects serving households
- arer framework for eligibility under each use ses beyond those listed in the guidance ts



Proposal Status & Funding Commitments





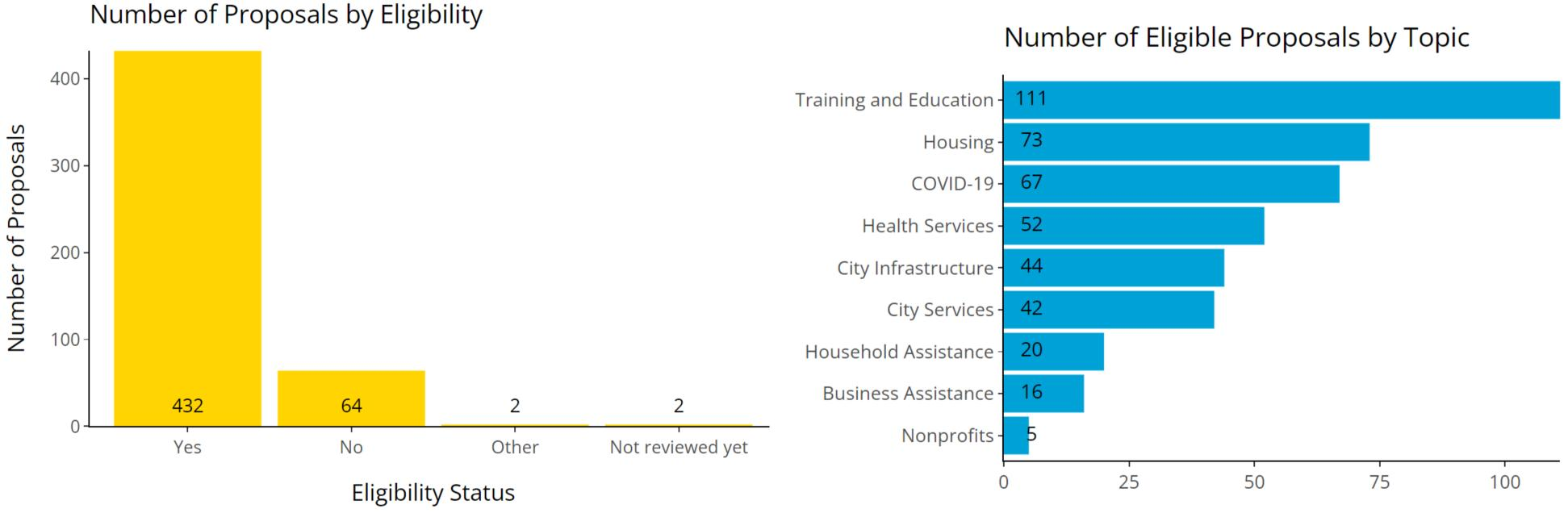
Impact of Final Rule on Proposals

- As a result of the issuance of the final rule the Recovery Office is reevaluating ALL proposals submitted
- The Recovery Office is carefully reviewing its eligibility decision for all proposals to ensure compliance with the law
- Reevaluation of proposals will take additional time, and will impact the timeline for notification of eligibility decisions





Proposal Eligibility Overview



Number of Proposals



Next Steps for Nonprofit Proposals

- Notify applicants of eligibility determination (March 2022)
- Develop a list of all eligible proposals to share with the Mayor, Deputy Mayors and Council (March-April 2022)
- Extend invitation to select eligible applicants complete an application (e.g. detailed budget, implementation plan, etc.) based on strength, scope and scale of proposals, Council endorsements, and input from senior leadership (March-April 2022)
- Applicants coordinate with advisors to complete application (*March-until*)
- Obtain funding decisions from senior leadership (on a rolling basis)



Funding Commitments

COVID-19 Health Response: \$80 million



- **Vaccinations**
- Testing
- Contact Tracing
- Staffing and Payroll

Economic Recovery Fund: \$25 million



- Baltimore Civic Fund- Nonprofit Relief
- Family League of Baltimore- Childcare Provider Relief
- Visit Baltimore- Hotel Relief
- Baltimore Development Corporation: Small Business Relief •
- Baltimore Office of Promotion and Arts- Individual Artist Relief



Broadband and Digital Equity: \$6 million

- Public Wi-Fi
- Extend City Fiber

Household Food Assistance **Personal Protection Equipment** Communications and Operational Support

•

 \bullet



Funding Commitments

Reducing Baltimore Violence: \$50 million

- Job Training Assistance
- Improving Community Violence Interventions
- Visitation Center

Workforce Development: \$30 million



• HireUp

- TrainUp
- YouthWorks
- Small Business Wage Subsidy



ARPA Administration: \$10.6 million

• Project Management and Compliance Consulting Services

ARPA Project and Evaluation Services: \$600k

• Partnership with The University of Baltimore and Morgan State University

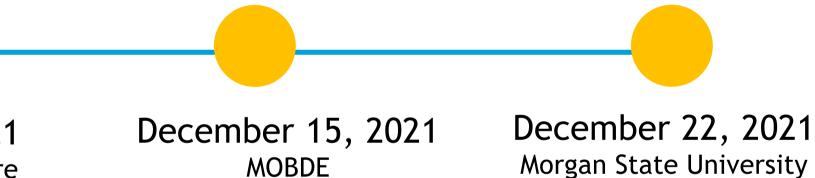


ARPA Project Approval Dates

November 17, 2021 BCHD MONSE November 24, 2021 Economic Recovery Fund MOED


December 8, 2021 University of Baltimore

Note: These dates reflect the date that the grant agreement was approved by the Board of Estimates (BOE). In a separate process, the BOE must subsequently approve the transfer of funds.





Quarterly Treasury Report Summary





Summary of Obligations and Expenditures

For the period from March 1, 2021, through December 31, 2021, the City of Baltimore reports \$71,210,057.54 in obligations and \$12,865,441.80 in expenditures for 19 projects

Note: the spending amounts reported are preliminary. Changes to account numbers, accruals, delayed data entry, or other accounting related transactions impact the accuracy of spending data month-to-month. At the end of the fiscal year, the City of Baltimore follows yearend closing procedures to finalize records of all financial activity. Spending data should not be considered final until that time.

Commitments Differ from Obligations

- agency or organization
- fiscal years (no later than FY25)
- quarterly report

Expenditures

- grant agreements

• Commitments identify the amount of the grant agreement with an

• The grant agreements identify a specific amount-obligations-to be provided to an agency or organization over a certain number of

• Baltimore City considers obligations to be the amount appropriated for the fiscal year and are reported as such in the Treasury

• For Treasury reporting purposes, the ARPA funding announcements were divided into 19 projects based on budget line items in the

• Of the 19 projects, 4 have expended funds as of January 31, 2021




Obligations and Expenditures (as of December 31, 2022)

Project Name	Adopted Budget	Total Obligations	Total Expenditures
COVID19 Health Response - Vaccinations	\$6,985,000.00	\$6,985,000.00	\$0.00
COVID19 Health Response - Testing	\$3,225,000.00	\$3,225,000.00	\$0.00
COVID19 Health Response - Contact Tracing	\$1,855,000.00	\$1,855,000.00	\$0.00
COVID19 Health Response - Personal Protective Equipment	\$2,516,000.00	\$2,516,000.00	\$0.00
COVID19 Health Response - Communication and Operational Support	\$2,060,313.50	\$2,060,313.50	\$0.00
Household Food Assistance	\$3,049,000.00	\$3,049,000.00	\$0.00
COVID19 Health Response - Staffing and payroll costs	\$8,202,869.00	\$8,202,869.00	\$0.00
Broadband and Digital Equity - Phase I	\$1,776,788.15	\$1,776,788.15	\$0.00
Baltimore Civic Fund Recovery Assistance	\$8,300,000.00	\$8,300,000.00	\$6,225,000.00
Baltimore Development Corporation Recovery Assistance	\$11,700,000.00	\$11,700,000.00	\$4,000,000.00
Baltimore Office of Promotion and the Arts Recovery Assistance	\$500,000.00	\$500,000.00	\$0.00
Family League of Baltimore Recovery Assistance	\$2,000,000.00	\$2,000,000.00	\$2,000,000.00
Reducing Baltimore Violence - Job Training Assistance	\$2,955,000.00	\$2,955,000.00	\$0.00
Reducing Baltimore Violence - Visitation Center	\$22,770.00	\$22,770.00	\$0.00
Visit Baltimore Recovery Assistance	\$2,500,000.00	\$2,500,000.00	\$0.00
Reducing Baltimore Violence - Improving Community Violence Interventions	\$7,279,057.75	\$7,279,057.75	\$0.00
Baltimore City Workforce Development	\$3,768,937.84	\$3,768,937.84	\$0.00
ARPA Administration	\$2,048,827.30	\$2,048,827.30	\$640,441.80
ARPA Project and Progress Evaluation	\$465,494.00	\$465,494.00	\$0.00
Total	\$71,210,057.54	\$71,210,057.54	\$12,865,441.80

Note: the spending amounts reported are preliminary. Changes to account numbers, accruals, delayed data entry, or other accounting related transactions impact the accuracy of spending data month-to-month. At the end of the fiscal year, the City of Baltimore follows year-end closing procedures to finalize records of all financial activity. Spending data should not be considered final until that time.









ARPA Dashboard Overview

The Recovery Office released the ARPA Data Dashboard on February 14, 2022.

Proposals

- By Eligibility
- By Entity
- By Topic

Commitments and Expenditures

- Funding Committed to Date
- Expenditures as of January 31, 2022
- Funding Commitments by Topic

Project Performance

• ARPA Performance Measures by Agency (coming soon)



Dashboard Screenshots

Funding commitments as proportion of ARPA funding

Hover over chart slices to see commitments for each category and click to see category details.

🛠 Website 🞯 Instagram 🏾 🛩 Twitter

ARPA Reporting Center

Data Dashboard



The 2021 American Rescue Plan Act (ARPA) provided \$641 million to the City of Baltimore through the State and Local Fiscal Recovery Fund in response to the COVID-19 public health emergency and its negative economic impacts. The Mayor's Office of Recovery Programs was established to administer all aspects of ARPA funding and regularly reporting to the US Department of Treasury.

The Mayor's Office of Recovery Programs created this dashboard to share details regarding proposals submitted for funding, funded projects, and project performance. Please note, data contained in this dashboard differs from that reported to the Department of Treasury, as more technical and nuanced data are required for federal reporting. This dashboard includes information on funding proposals and funding allocations categorized by topical area to make it more user-friendly to the public. Data is updated regularly and is subject to change. If you have any questions regarding this information please email ARPdata@baltimorecity.gov.

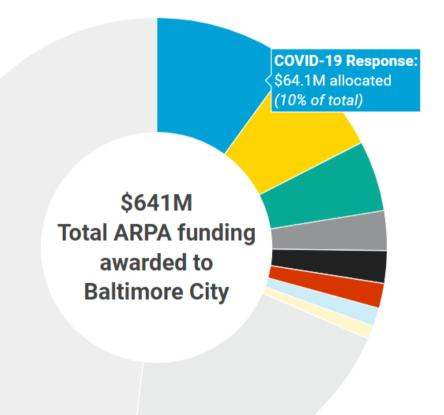
The following information was updated February 14, 2022

Commitments & Spending Project Performance Proposals

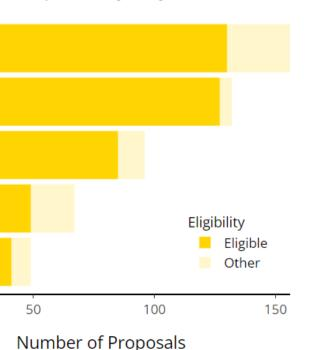
Proposals by Mayoral Pillar

Five core pillars guide Mayor Scott's administration. Project proposals are aligned to these pillars to support the mission and goals of the Administration while also adhering to the permissible uses of ARPA funding. For more information about the Mayoral pillars, see the Mayor's Action Plan.

Equitable Neighborhood Development	130 Eligible
Prioritizing Our Youth -	127 Eligible
Clean and Healthy Communities	85 Eligible
Responsible Stewardship of City Resources	49 Eligible
Building Public Safety-	41 Eligible
()



- COVID-19 Response
- Training and Education
- Violence Prevention
- Household Assistance
- Business Assistance
- Administration
- Nonprofit Relief
- City Infrastructure
- Health Services
- **Budget Stabilization**
- Uncommitted Funds





Number of Proposals by Mayoral Pillar

Dashboard Screenshots

ARPA Funding Commitments by Category





\$64.1M

plak for details

Household Assistance


\$17.9M

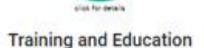
S

alish for details

Nonprofit Relief

\$8.3M





......

\$47.7M



Business Assistance

\$14.7M



City Infrastructure

\$6M



Violence Prevention

\$31.9M



Administration

\$11.2M



Health Services

\$0.1M

^{detail}	
.1	
	'Administr
detail	Administr ARPA Projec
As	Organizat Mayor
.9	Morga Univer
	Breakdow
	•
detail	+

